Grade 5 Blow Hot, Blow Cold Worksheets

A. 1. Write whether the air blown by us is used for warming or cooling:






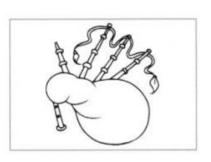
- (a)
- 2. Write whether the air blown by us is used to put off the fire or blow on the fire:

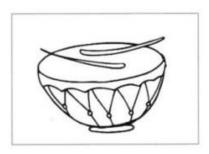


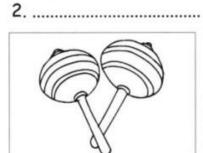


- (a) (b)
- B. Colour and name the musical instruments that produce sound when we blow them:





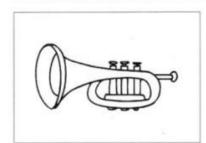






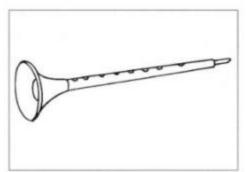
















8.



C. Measure the chest of five children and fill in the table. Find the inference:

5.No.	Breathe In	Breathe Out	Difference
1.			
2.		1	
3.			
4.			
5.			

Inference	7.														
		_	 	_	 _	 _	 	_	 	_	_	_	_	 	

D. Identify the uses of blowing air by us:







1																											
1.	•••	•••	• •	••		•	• •	•	•	•		• •	•	•	•	•	•	•	•	•	•	•	•	•	٠	•	•

2.

3.







1	
4.	***************************************

5.												
٠.	 	 •••	• • •	 	 • • •	• •		• •	٠	• •		

6.

E. Solve the puzzle:

1. I am an	instrument us	ed to hear the	heart beat.	Draw me.		
2. lam the	organ of respi	ration. I help i	n breathing	. Draw me.		_
	organi en reepi					

F. Tell me why?

- 1. When we hit our head to a wall or our eye is irritating we fold a cloth, blow on it and keep on that part.
- 2. Hot air rises up and cold air comes down.